# PRODUCT SHEET VOLLEYBALL REFEREE STAND PRODUCT REF S30426 UNIT DESCRIPTION Aluminium Structure Powder coated CONFORM

### ASSEMBLY TIME

The time to make the assembly of this product is estimated for 2 persons, at 25 minutes

### MAINTENANCE

The equipement has to be regularly maintained by the owner. It is adviced to:

- Check every week that all the screws are correctly tightened
- Fix paint defects if the module has been damaged, using the adapted paint, specified by the manufacturer.
- Replace all damaged or missing parts with a spare part recommended by the manufacturer.
- Clean the product by using dishwasher soap, clean water, and soft cloth.

### WARRANTY

One full year parts and labor guarantee. Every claim regarding condition of the delivered equipment has to be done within the legal period of the reception of the material. The warranty will not apply to:

- All degradation during the transport.
- All degradation due to use differing from which was intended.
- All degradation due to poor maintenance.
- Any defect claimed after the end of the legal period.
- Any damaged due to a faulty installation and assembly of the module

# **ASSEMBLY**

### NECESSARY TOOLS (NOT INCLUDED)







Wrench 10mm

Wrench 13mm

Screwdriver

### **INCLUDED ITEMS**











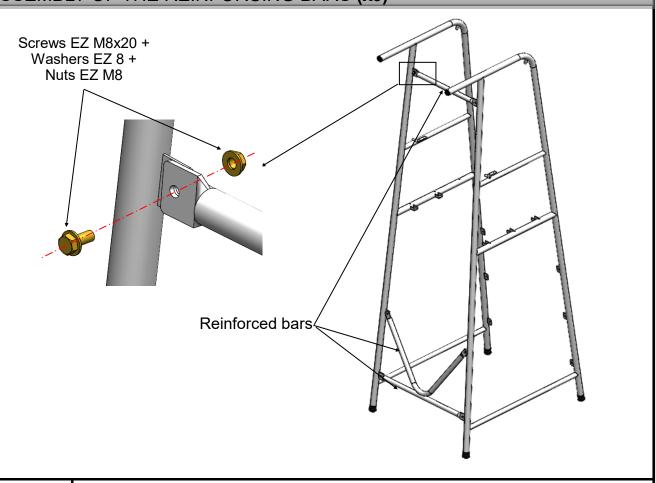






Lock nuts EZ M6

### 1- ASSEMBLY OF THE REINFORCING BARS (x6)



**NECESSARY ITEMS** 



Screws EZ M8x20



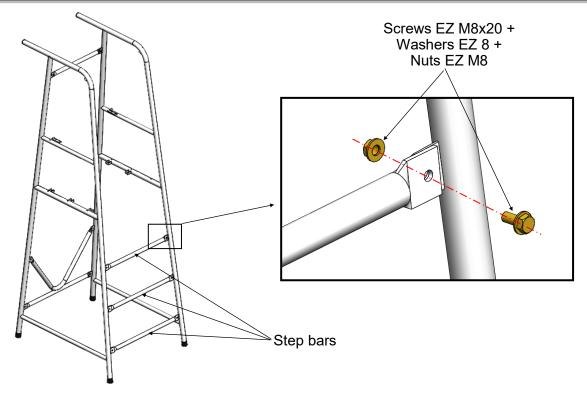




Nuts EZ M8

# ASSEMBLY

# 2- ASSEMBLY OF THE STEP BARS (x6)



Do not tighten when assemble screws.

**NECESSARY ITEMS** 



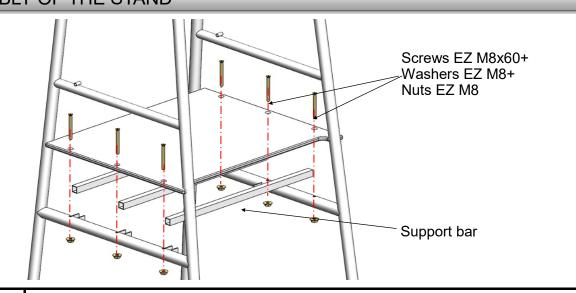








### 3- ASSEMBLY OF THE STAND



**NECESSARY ITEMS** 



Screws EZ M8x60

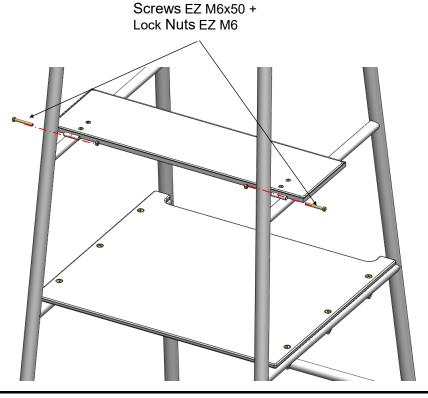






# ASSEMBLY

### 4 - ASSEMBLY OF THE SEAT



NECESSARY ITEMS

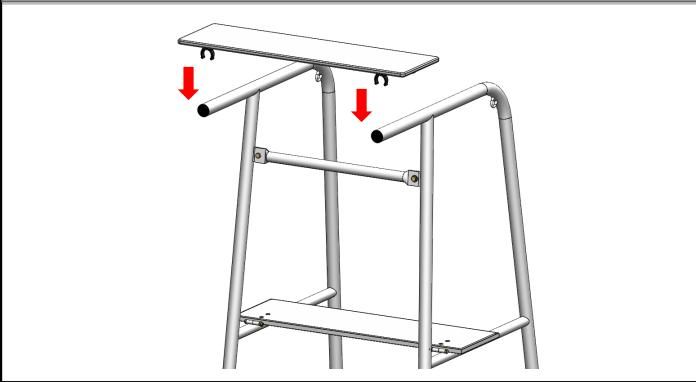


Screws EZ M6x50



ock nuts EZ M

# 5 - ASSEMBLY OF THE DESK



# **VOLLEYBALL REFEREE STAND**

		PRODUCT REF S30426 Index D		UNIT					
				NOMENCLATURE					
Package N°	Ref	Index	Designation	Description	Qu	antity	Packing Method	Weight (kg)	Dim. (mm)
A1	S30426-01	A	Frame left+right		1	+ 1		35 Z400X1	2400×1000 ×150
	S30426-03	Α	Climbing bar No 1			1	Plastic bubbles + cardboard 5 layers		
	S30426-03	Α	Climbing bar No 2			1			
	S30426-03	A	Climbing bar No 3			1			
	S30426-03	Α	V bar	$\rightarrow$		1			
	S30426-03	А	Reinforcing bar			1			
	S30426-03	А	Support bar			3			
	S30426-05	С	PVC tablet for standing		>	1			
	\$30426-07 + \$30426-02	C + B	PVC tablet for sitting + Seat support		1	+ 1			
	S30426-06	С	PVC desk	ر کر کا	>	1			
	S30426-09	D	Accessories			1			
			ACCESSO	ORIES IN CLEAR PV	C BAG				
Package N°	Ref		Designation	Description		Qty	Note		
A1	BTKH0820W + Screws EZ M8x20 + Washers EZ 8 + Nuts EZ M8		0		12 + 24 + 12	Assemble on frames			
<b>A</b> 1	BTKH0650 TTKD06\		Screws EZ M6x50 + Lock Nuts EZ M6			2 + 2	Assembly of the seat on the frame		
<b>A</b> 1	BTKJ0860W + LTKA081616W + TTKC08W		Screws EZ M8x60 + Washers EZ 8 + Nuts EZ M8			6+6+6	Assembly of the stand on the frame		

# PACKING LIST

# **VOLLEYBALL REFEREE STAND**

PRODUCT REF

S30426 Index D

UNIT

PRE-ASSEMBLED ACCESSORIES										
Package N°	Ref	Designation	Description	Qty	Note					
A1	NC34	Rubber cap D34		4	Assemble on left & right frame					
A1	NNT34	PVC cap D34		2	Assemble on left & right frame					
A1	CSN34	PVC clip D34		4	Assemble on the desk					
A1	VITN0415	Screw M4x15	* 122230333	8						
A1	VTKK0510 Wood screws M5x10			16	Assemble on the seat					
A1	BTKJ0625W + LTKA061216W + TTKD06W	Screws EZ M6x25 + Washers EZ 6 + Lock Nuts EZ M6		4+4+4	Assemble on the seat					

**VISA SERVICE PACKAGE** 

DATE: